





Use this timetable if you are social distancing. It supports the '5 ways to wellbeing' by using activities that look after your mental wellbeing at what might be an anxious or lonely time. We will be staying active, learning new things, connecting with nature, ourselves and others, giving our time to others and taking notice of how we are feeling.

2. Daily Do	e coach' weekly challenge oodle ity' with Coach Lewis	5 ways to wellbeing: Be Active Keep Learning Be Active, Connect	What do you need? Access to our Facebook Page: Active and Inclusive Swindon Pens, paper, arts and crafts (Send us your pictures via email / Facebook) Access to our Facebook Page OR guidance below	
Tuesday:				
2. 000.000	exercise with Sam	Be Active	A chair, access to our Facebook Page for video	
2. Daily Do		Keep Learning	Pens, paper, arts and crafts (Send us your pictures via email / Facebook)	
3. Weekly	Makaton challenge	Keep Learning, Connect	Access to our Facebook Page OR guidance in useful links below	
Wednesday:				
1. 'Balance	e' with Coach Lewis	Be Active, Take Notice	Relaxing space, access to our Facebook Page for video OR guidance below	
2. Daily Do	oodle	Keep Learning	Pens, paper, arts and crafts (Send us your pictures via email / Facebook)	
3. Meditat	e	Take Notice, Connect	Headspace app OR other suggestion in useful links below	
Thursday: Relaxing outdoor space, notice 5 things you can see, 4 things you				
1. Spring v	valk	Be Active, Take Notice, Connect	can hear , 3 things you can feel (E.G. Feet on the ground), 2 things you can smell , and 1 thing you can taste	
2. Daily Do	odle	Keep Learning	Pens, paper, arts and crafts (Send us your pictures via email / Facebook)	
•	h' with Coach Lewis	Be Active, Connect	Access to our Facebook Page for video OR guidance below	
- 0		·		

www.activeandinclusiveswindon.co.uk

Friday: 1

1.	Boxing fitness at home	Be Active			
2.	Call / text / video call someone	Give, Connect			
3.	Daily Doodle	Keep Learning			
Saturday:					
1.	Listen to a podcast / favourite music	Keep Learning, Connect			
2.	Cook a new healthy meal	Keep Learning			

2. Cook a new healthy meal 3. Daily Doodle

Sunday:

- 1. Clean a room (Or more) in your home Be Active, Give
- 2. Gratitude list
- 3. Daily Doodle

Take Notice Keep Learning

Keep Learning

Social Distancing Timetable



Swindor

Special Olympics

Spotify, Apple Music, BBC Sounds, Youtube, Radio Recipe book/website, ingredients Pens, paper, arts and crafts (Send us your pictures via email / Facebook)

Cleaning products, hoover, duster Write down 5 things that you are grateful for that week Pens, paper, arts and crafts (Send us your pictures via email / Facebook)

If you have any questions, here is how you can contact us:

Email: lbird@swindon.gov.uk (Lewis Bird)

Tel: 07976 909660

Check us out on Facebook: Active & Inclusive Swindon







Or our website: www.activeandinclusiveswindon.co.uk



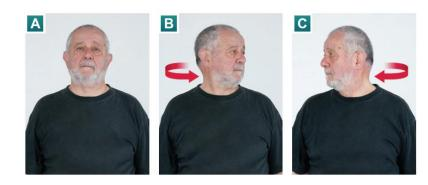
It is vital that you follow NHS guidance to keep yourself safe during the Coronavirus outbreak. Follow https://www.nhs.uk/conditions/coronavirus-covid-19/ for more information if you are unsure.

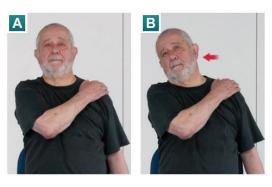


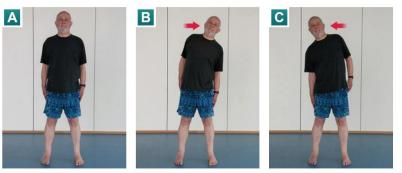


Special Olympics









Flexibility

Neck rotation

This stretch is good for improving neck mobility and flexibility.

A. Sit upright with shoulders down. Look straight ahead.

B. Slowly turn your head towards your left shoulder as far as is comfortable. Hold for five seconds and return to starting position.

C. Repeat going right.

Do three rotations on each side.

Neck stretch

This stretch is good for loosening tight neck muscles.

A. Sitting upright, look straight ahead and hold your left shoulder down with your right hand.
B. Slowly tilt your head to the right while holding your shoulder down. Repeat on the opposite side. Hold each stretch for five seconds and repeat three times on each side.

Sideways bend

- A. Stand upright with your feet hip-width apart and arms by your sides.
- **B.** Slide your left arm down your side as far as is comfortable.

As you lower your arm, you should feel a stretch on the opposite hip. Repeat with your right arm down your right side.

Hold each stretch for two seconds and perform three on each side.



Special Olympics



Calf stretch

A. Place your hands against a wall for stability. Bend the right leg and step the left leg back at least a foot's distance, keeping it straight. Both feet should be flat on the floor.

B. The left calf muscle is stretched by keeping the left leg as straight as possible and the left heel on the floor.



Balance

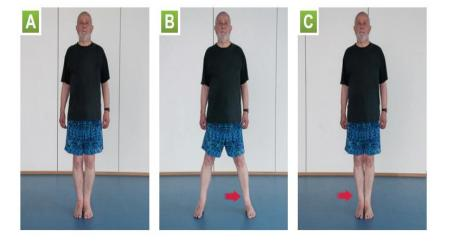
Sideways walking

- A. Stand with your feet together, knees slightly bent.
- **B.** Step sideways in a slow and controlled manner, moving one foot to the side first.

C. Move the other to join it.

Avoid dropping your hips as you step. Perform 10 steps each way or step from one side of the

room to the other.



Simple grapevine

This involves walking sideways by crossing one foot over the other.

- A. Start by crossing your right foot over your left.
- **B.** Bring your left foot to join it.
- Attempt five cross steps on each side.
- If necessary, put your fingers against a wall for stability.
- The smaller the step, the more you work on your balance.

Heel to toe walk

A. Standing upright, place your right heel on the floor directly in front of your left toe.

B. Then do the same with your left heel. Make sure you keep looking forwards at all times. If necessary, put your fingers against a wall for

stability.

Try to perform at least five steps. As you progress, move away from the wall.

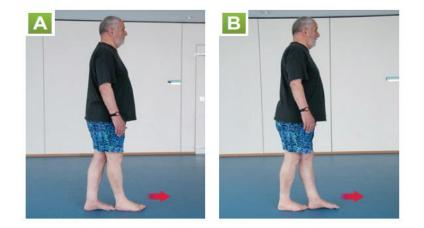


Special Olympics Swindon









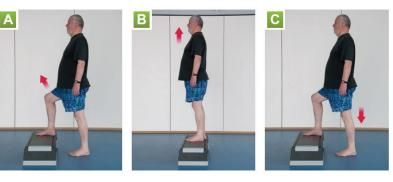
Perform up to five steps with each leg.


A. Step up with your right leg. **B.** Bring your left leg up to join it. Social Distancing Timetable



Special Olympics Swindon







One leg stand

Step up

manner.

A. Start by standing facing the wall, with arms outstretched and your fingertips touching the wall.
B. Lift your left leg, keep your hips level and keep a slight bend in the opposite leg. Gently place your foot back on the floor.
Hold the lift for five to 10 seconds and perform three on each side

C. Step down again and return to the start position.

Use a step, preferably with a railing or near a wall to use as support.

The key for building balance is to step up and down slowly and in a controlled

Page **6** of **10**

Strength

Sit to stand

- This is good for leg strength.
- **A.** Sit on the edge of the chair, feet hip-width apart. Lean slightly forwards.
- B. Stand up slowly, using your legs, not arms. Keep looking forwards, not down.
- C. Stand upright before slowly sitting down, bottom-first.

Aim for five repetitions - the slower the better.

Mini squats

A. Rest your hands on the back of the chair for stability and stand with your feet hip-width apart.

B. Slowly bend your knees as far as is comfortable, keeping them facing forwards. Aim to get them over your big toe. Keep your back straight at all times.

C. Gently come up to standing, squeezing your buttocks as you do. Repeat five times.

Calf raises

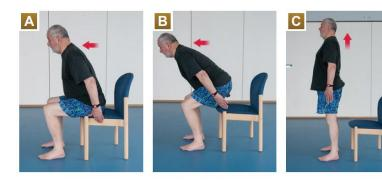
A. Rest your hands on the back of a chair for stability.

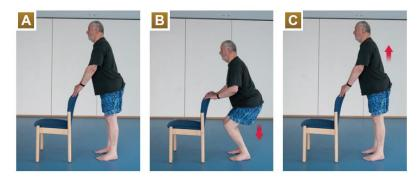
B. Lift both heels off the floor as far as is comfortable. The movement should be slow and controlled. Repeat five times. For more difficulty, perform this exercise without support.

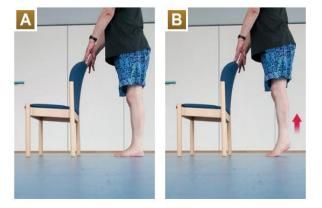












A. Rest your hands on the back of a chair for

B. Standing upright, raise your left leg backwards, keeping it straight. Avoid arching your back as you take your leg back. You should feel the effort in the back of your thigh and bottom. Repeat with

Hold the lift for up to five seconds and repeat five

A. Rest your hands on the back of a chair for stability.

D. Now raise your right leg to the side as far as possible.

Leg extension

stability.

the other leg.

times with each leg.

Sideways leg lift

your back and hips straight. Avoid tilting to the right.

C. Return to the starting position.

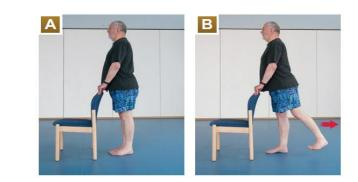
Raise and lower each leg five times.

Social Distancing Timetable



Special Olympics Swindon










A. Stand at arm's length from the wall. Place your hands flat against the wall, at chest level.

with fingers pointing upwards.

B. With back straight, slowly bend your arms, keeping elbows by your side. Aim to close the gap between you and the wall as much as you can.

C. Slowly return to the start.

Attempt three sets of 5–10 repetitions.



Page 8 of 10

www.activeandinclusiveswindon.co.uk

Social Distancing Timetable

Aiming High

Special Olympics Swindon





Bicep curls

A. Hold a pair of light weights (filled water bottles will do) and stand with your feet hip-width apart.

B. Keeping your arms by your side, slowly bend them until the weight in your hand reaches your

shoulder.

C. Lower again slowly.

This can also be carried out while sitting. Attempt three sets of five curls with each arm.

www.activeandinclusiveswindon.co.uk

Useful Links:

Social Distancing Timetable

Includes links to children's colouring, adult colouring, seasons, animals, places, characters and many more!



Special Olympics Swindon





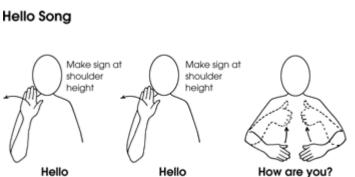












Meditation links: There are lots of good meditation apps for helping you to relax and unwind, here are a few:

Headspace: <u>https://www.headspace.com/</u> (You can try Headspace for free)

Blank colouring in pages: https://www.crayola.com/featured/free-coloring-pages/

Makaton Challenge: This week we will be learning to say, 'Hello, how are you?'

- Feeling Good: Positive Mindset <u>https://www.nhs.uk/apps-library/feeling-good-positive-mindset/</u>
- Stress and Anxiety Companion: https://www.nhs.uk/apps-library/stress-anxiety-companion/

Music and podcast links: Here are some different ways of streaming music, podcasts and radio shows

- Spotify
- Apple Music
- **BBC** Sounds
- Radio
- Youtube

Healthy eating and recipes: Change 4 Life has some fantastic meal resources:

- https://www.nhs.uk/change4life/recipes
- They also have an app: https://play.google.com/store/apps/details?id=uk.nhs.befoodsmart&hl=en GB

Page 10 of 10





